

DIMMLITE® Fabric Roller Blinds



PRIVACY AND STYLE MADE SIMPLE

DIMMLITE® fabric roller blinds are perfect for providing privacy to windows in various interior areas, including crew and passenger cabins, lounges, meeting rooms, offices, and more. It is a non-cassette roller blind making it a cost-effective solution for those on a tight budget.

DIMMLITE® is designed to be simple to install and operate, like all products in the ROLASOLV® range.

You can choose from manual or electric operation, making it suitable for hard-toreach areas or adding a luxurious touch. With fast delivery, quality packaging, spare parts included as standard, excellent aftersales service, and a 1-year guarantee, **DIMMLITE®** is a custom-made product that vou won't want to miss out on.



Benefits of **DIMMLITE®** include:

- Suitable for many applications
- Straightforward to install and operate.
- Flame retardant and type approved, ensuring safety and reliability.
- Large choice of fabric colours and types.
- 1-year guarantee
- Free spare parts with every order















FIND OUT MORE:

- 7 Waldridge Way, Simonside East Industrial Park, South Shields, NE34 9PZ, UK







DIMMLITE® Fabric Roller **Blinds**



Constant tension

spring centre pull

PRIVACY AND STYLE MADE SIMPLE

FABRICS

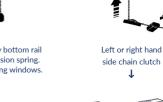
A large selection of Flame Retardant fabric types and colours are available. Standard ranges include the following:

- Blackout Fabric 67 % PVC. 24% Fibre Glass, 8% Adhesive France-M1 Fire Classification. Easily cleaned with soap and water. Available in 6 standard colours:- Navy Blue, Cream, Ecru, White, Grey and Black. Other colours available on request.
- Lyverscreen® Fabric Open weave fibreglass with flameproof vinyl coating, very versatile and easily maintained. Variations in the weave openness allow various degrees of outward visibility. 3 standard colours including White\Sand, White\Grey and White\Pearle. Other colours available on request.
- Polyester 100% Polyester fabrics are available in 3 standard plain colours. Denim, Ivory and Caramel. Other colours available on request.

TYPES OF OPERATION Self lock spring

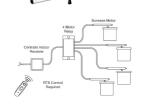


Double pulley bottom rail Constant tension spring. Ideal for sloping windows.

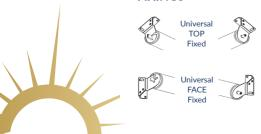




Electric by remote control, group control and / or local individual control-ideal for blinds that are difficult to access.



FIXINGS



DIMENSIONS (MM)

Type of Operation	Max Width	Max Drop	Min Width	Min Drop
Constant Tension Spring	3500	3500	450	250
Side Chain Clutch	3500	3500	325	250
Lo Vo Electric	1500	2200	400	250
Hi Vo Electric	3500	3500	600	250

FIND OUT MORE:

7 Waldridge Way, Simonside East Industrial Park, South Shields, NE34 9PZ, UK











